

To set the clock:

- 1 Turn the ignition switch on.
- 2 Select the digital clock mode.
- 3 Press and hold the Select/Reset button until the hour digits start flashing.




4 Press the Select/Reset button until the desired hour is displayed.



5 Press and hold the Select/Reset button. The minute digits start flashing.

6 Press the Select/Reset button until the desired minute is displayed.



- 7 Press and hold the Select/Reset button until the display stop flashing. The clock is set.
 - ➤ The time can also be set by turning the ignition switch off.
 - ► The display will stop flashing automatically and the adjustment will be cancelled if the button is not pressed for about 30 seconds